


Published by Tadris Matematika IAIN Syekh Nurjati Cirebon EduMa: Mathematics Education Learning And Teaching July 2022, Vol 11 No 1 Page 97 – 108 <u>https://syekhnurjati.ac.id/jurnal/index.php/eduma/index</u> p-ISSN: 2086-3918, e-ISSN: 2502-5209



Development of Two-Dimentional Geometry Module based on APOS Theory for 4th Grader Students

Dewi Trisnawati^{1*}, Kristi Liani Purwanti², Ahmad Faridh Ricky Fahmy³

1 SD Ummul Quro' Semarang 2 UIN Walisongo Semarang 2 IANI Bakalangan

3 IAIN Pekalongan

*Corresponding author: Dewi Trisnawati, Semarang, Jawa Tengah, 50217, Indonesia. e-mail addresses: <u>dewitrisna2398@gmail.com</u>

article info

How to cite this article:

Trisnawati, D., Purwandi, L. L., & Fahmy, A. F. R. (2022). Development of Two-Dimentional Geometry Module based on APOS for 4th Grader Students, 11(1), 97 - 108. doi:http://dx.doi.org/10.24235/eduma.v11i1.10386

Article history

Received: 05 23, 22

Accepted: 06 21, 22

Published: 07, 22

abstract

This study aims to produce two-dimentional geometri module based on the APOS theory for 4th grader students is valid and feasible. This research method is research and development (R&D) using a 4D development model (define, design, develop, and disseminate). However, in this study, the 3-D development was modified, namely the disseminate stage was not carried out due to limited time, energy, and cost in carrying out this research. The subject of this research is the 4th grader of Semarang State Islamic Elementary School (MIN Semarang). Based on the results of the study, it was found that (1) module assessment by material and media expert the quality of the module quality by material and media expert validators is in the very good category with a value of 4,7 and 4,4. (2) Student learning outcomes from field trials obtained an average of 79,8 with a completeness level of 78.6%. It can be concluded that the product of two-dimentional geometri module based on the APOS theory is valid and feasible for use in learning

Copyright © 2022 EduMa: Mathematics Education Learning and Teaching under the <u>Creative Commons</u> <u>Attribution 4.0 International License</u>.

Keywords: Development; Module; APOS; Two-Dimentional Geometry



Open Access

INTRODUCTION

Mathematics is one of the subjects that emphasizes problem solving and plays an important role in developing and influencing students' creativity (Maryam, Masykur, & Andriani, 2019). Therefore, mathematics really needs to be given to students of all school levels. Mathematics learning should be structured to encourage students to develop mathematical skills such as the ability to understand, explain, relate, reason, and solve problems (Junaedi & Asikin, 2012).

Teaching materials are an important thing used in learning. The use of teaching materials in the teaching and learning process aims to make learning meaningful (Gradini, Mulyani, & Asnawi, 2021). In the Ministry of National Education, teaching materials are anything that teachers use to assist teachers in learning. Among them are the types of teaching languages, namely printed teaching materials such as handouts, modules, books, student worksheets, photos/pictures (Departemen Pendidikan Nasional, 2008).

Based on the results of observations with 4th grade teachers of Semarang State Islamic Elementary School (MIN Semarang) that the teaching materials used in learning are in the form of textbooks from publishers and have not developed the teaching materials used. In addition, the contents of the textbook do not contain questions that encourage students to provide explanations for the answers obtained and describe the characteristics of a concept. From the results of interviews, the teacher stated that students still often made mistakes when working on math problems. This happens because of the lack of understanding of students related to mathematical concepts.

Considering this situation, a solution is needed to help students learn. One alternative is to make teaching materials in the form of modules based on APOS (Action, Process, Object, Schema) theory. Modules are teaching materials that include materials, methods, and evaluations so that students can learn independently without or with teacher guidance (Tjiptiany, As'ari, & Muksar, 2016). The purpose of learning using modules is for students to be able to study independently or with minimal teacher assistance and accommodate various levels of student learning speed (Prastowo, 2011).

APOS is one theory to describe how mathematical concepts are learned. In studying mathematics, individuals tend to solve mathematical problems by building mental activities from mathematical actions, processes, and objects then organizing them into schemas to understand and solve the problem (Dubinsky & Mcdonald, 2001; Inglis, 2015). The presence of APOS Theory is an attempt to understand the mechanism of reflective abstraction introduced by Piaget to describe the development of mathematical logical thinking in children, and develop this idea into further mathematical concepts (Mulyono, 2011). Action is an individual's effort to mentally focus on understanding a concrete mathematical concept. While, the process is a stage of action that occurs entirely in the mind. At this stage the individual is able to understand abstract mathematical concepts. The object stage occurs when a process is understood as an embodiment in which the actions performed in the mind become an object, and the object can be decomposed back into a process. Schema is an arrangement of stages of action, process, and object so as to form a series of interrelated in the minds of individuals (Herlina, 2013; Wijayanti, Waluya, Kartono, & Isnarto, 2018).

APOS theory-based module teaching materials can help students construct their thinking in capturing mathematical ideas and enable students to learn independently (Ningsih, 2017; Oktari, T, Hartono, Y & Santoso, 2017; Prasetyo, 2020; Sukestiyarno & Rahmawati, 2019), so that it has a potential effect on learning outcomes in the affective (attitude) and cognitive (knowledge) domains (Lestari, Darmawijoyo, & Aisyah, 2018; Marsitin, 2017)

Based on these recommendations, research findings, and field studies, it is important for teachers to develop APOS theory-based module teaching materials. The application of APOS theory has been widely used in universities and secondary schools, but is still rarely used at the elementary school level. Therefore, in this study the aim is to develop Two-Dimensional Geometry Module based on APOS Theory for Grader 4th students.

METHODS

This research method is research and development (R&D) using a 4-D development model which consists of define, design, develop, and disseminate(Thiagarajan. Semmel & Semmel, 1974). However, in this study, the 3-D development was modified, namely the disseminate stage was not carried out due to limited time, energy, and cost in carrying out this research. The subject of this research is the 4th grader of Semarang State Islamic Elementary School (MIN Semarang).

Data collection techniques used are observation, interviews, questionnaires, documentation and tests. The data analysis technique used is the validity and feasibility of the module based on the APOS theory. Modules with a valid category are if the results of the module assessment by expert validators are at least good. While the module with the feasible category is if the average student learning outcomes \geq 75 and the proportion of students who achieve completeness \geq 75%

Following are the criteria for assessing the validity of the module (Widoyoko, 2010) and this research and development planning scheme, respectively, is reflected in table 1 and figure 1.

Table 1. Module Validity Score		
Interval	Category	
$4,20 < \bar{x} \le 5,00$	Very Good	
$3,40 < \bar{x} \le 4,20$	Good	
$2,60 < \bar{x} \le 3,40$	Fair	
$1,80 < \bar{x} \le 2,60$	Poor	
$1,00 < \bar{x} \le 1,80$	Very Poor	

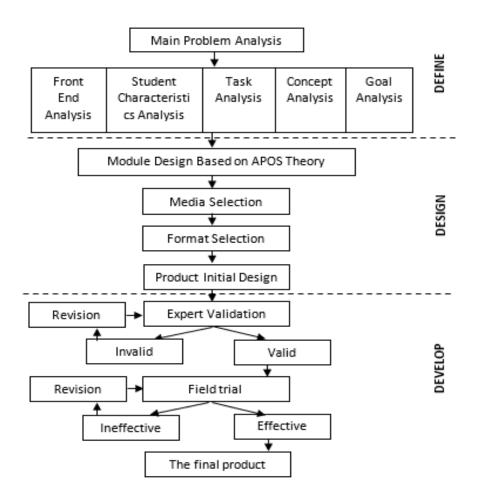


Figure 1. Research and Development Scheme

RESULT AND DISCUSSION

1. Define

This phase aims to determine and define the needs in the learning process. The define phase consists of front end analysis, learner analysis, task analysis, concept analysis, and specifying instructional objectives. The following are the results at the define stage phase:

a. Front end analysis

The results of observations and interviews conducted with MIN Semarang teachers on January 6, 2020, obtained that the teacher had not developed the teaching materials used in learning themselves. The textbooks used are in the form of package books from publishers and are not fully based on the APOS theoretical framework. Students still have difficulty understanding mathematical concepts and often make mistakes when working on problems.

b. Learner analysis

The results of student analysis showed that students still had difficulty understanding mathematical concepts and often made mistakes when working on questions.

c. Task analysis

Task analysis is adjusted to the learning objectives according to the syllabus. The material of this module is two-dimentional geometry. The tasks are adapted to the basic competencies in accordance with the material of two-dimentional geometry (types of polygons, perimeter and area of square, rectangle, and triangle).

d. Concept analysis

The mathematical concepts of two-dimentional geometry that are taught and expected to be mastered by students are based on the grade 4 mathematics syllabus of the 2013 curriculum which includes analyzing the properties of regular polygons; analyze the properties of an irregular polygon; identify regular polygons; identify irregular polygons; describe and determine the perimeter of squares, rectangles and triangles; explain and determine the area of squares, rectangles and triangles including the square root of the square root; solve problems related to the perimeter of squares, rectangles and triangles; solve problems involving the area of squares, rectangles and triangles including the square root of the square root of the square root.

e. Specifying instructional objectives

_

Based on the 2013 curriculum syllabus, the Basic Competencies are as follows:

Table 2. Basic Competencies			
Basic Competencies			
3.8	Analyze the properties of regular polygons		
	and irregular polygons.		
3.9	Explain and determine the perimeter and		
	area of squares, rectangles and triangles		
	and the relationship of the cube to the		
	square root.		
4.8	Identify regular polygons and irregular		
	polygons.		
4.9	Solve problems related to the perimeter		
	and area of squares, rectangles and		
	triangles including involving the cube		
	with the square root.		

2. Design

This phase aims to design two-dimentional geometry module that will be developed to obtain a prototype. This phase consists of media selection, format selection, and initial design. This module consists of an introductory section, a module content section, and a concluding section. The results of the initial design of the module are then consulted with the supervisor. Furthermore, the module that has been approved by the supervisor is then submitted to the material expert and media expert to be validated.

3. Develop

This phase is module validation, namely 1 material expert validator and 1 media expert validator. Mrs. Mujiasih, M.Pd as material expert validator (V.1) and Mr. Hamdan Husein Batubara, M.Pd.I as media expert validator (V.2). Material expert validators provide module assessments on aspects of content feasibility, linguistic feasibility, presentation feasibility, and APOS stages. Meanwhile, media expert validators provide module assessments on aspects of presentation, graphic feasibility, and display quality. Notes and input from expert validators are used as the basis for improving the preparation of the module so that the final product is obtained. The results of the recapitulation of module quality validation by experts in first phase and second phase can be seen in figure 2 and 3:

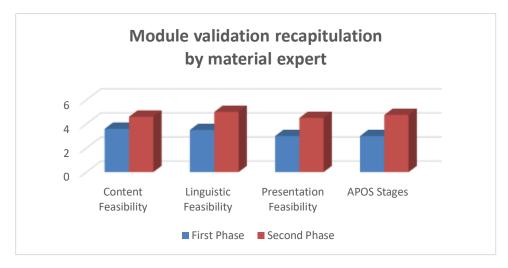


Figure 2. Modul Validation Recapitulation by Material Expert

Based on the diagram in Figure 2, it was obtained that there was an increase in the validation results from stage 1 to stage 2 by material expert. The results of first phase and second phase validation by material expert respectively obtained the mean value of all aspects from 3,3 to 4,7 with a very good category.

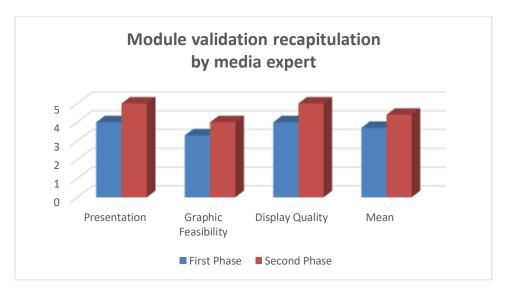


Figure 3. Modul Validation Recapitulation by Media Expert

Based on the diagram in Figure 3, it was obtained that there was an increase in the validation results from stage 1 to stage 2 by media expert. The results of first phase and second phase validation by media expert respectively obtained the mean value of all aspects from 3,7 to 4,4 with a very good category. Thus, notes and suggestions from experts greatly influence the development of the module. Furthermore, the revised module deserves to be tested.

A good module has at least seven elements that must be present in making the module, namely titles, instructions for use, competencies to be achieved, materials, exercises, work instructions, and evaluations (Daryanto, 2013). The following presents the results of the revised two-dimentional geometry module based on APOS theory.

1. Cover the front and back of the module

Notes from the validator for the front cover of the module are designed to contain pictures and writings related to the material discussed, while the back cover contains a brief description of the contents of the module. The front and back covers can be seen in Figure 4.



Figure 4. Cover the front and back of the module

2. Modul introduction

In the introduction to the module, an explanation regarding the APOS theory is given. The preliminary view can be seen in Figure 5.

	APOS :	Objen
Pendahuluan Modul matematika berdasarkan teori APOS (Akci, Proses, Objek, Skema) ini menyajkan materi bangun datar kelas N Modul berdasirkan teori APOS ini dikemas secara sistematis, komunikatif, dan integtatif gana membantiu pembaca dalam memaluani materi bangun datar, Modul ini dapat dijadkan saksi satu balan refererati bagi sisak dalam belajar mendiri.	Alcsi Alcsi mempunyus atti bahwa tettiap langkah transformasi petu dilakukan secara jelos dan dijamatu oleh petunyuk eksternal. Alcs merupakan awa dati pemaluman konceji dan tahua perting dialam tero APOS. Fuk tersebuk kanna aksi aduluk disari untuk mengembangkan stiniktur APOS laimaya. Umuk membalitas disawa agar melakukan akci maka modul asi methaat. 1. Penyujan materi yang nertuk.	Objek menupakan suatu totalitat yang dilakinkan pa- sebuah proses. Tahapan ini dibadak dengan kemampai pescengi untuk melakakan kesi penjelasan tertang sitet sifunya dapat melakukan penginakan kemitat, lahrak memfasila siana agar melakukan oleh mala modul ini memati siana agar melakukan oleh mala modul ini memati siana agar melakukan oleh mala modul ini memati
		 Soal –scal terdin dari beberapa konsep.
		 Pertanyaan yang mendorong sitwa untuk memberik penjeliesan etas apa yang dituliskannya.
	Pengaitan antara materi yang sedang ditahas dan materi yang sudah pemah dipelajan.	 Soal yang mendorong siswa untuk mengulaikan kemit sihat-sihat dari suadu konsep.
Modul ini terdiri dari 3 pokok bahasan yaitu (1) bangun segi banyak, (2) keliling bangan datar (persegi, persegi panjang,	 Petanjak yang memberikan rincian mengenai langkat- langkat protectural dalam menyeletaikan matalah terikait materi. 	 Soal yang melatih sisea agar mampa membolah-b koncep pada materi yang dajarkan.
egtiga), serta (3) kuas bangun datar (persegi, persegi panjang, egtiga). Setiap pokok bahasan akan disajikan sesuai kerangka	4. Contols-contols soul young tertualt materi.	Skema
eori APOS yang bertujuan membantu siswa memahami konsep- ionsep dan juga menuangkan ide-ide matematisnya. Selain itu,	Proses	Skrme untuk toutu konsep motematika terimitu ada kumpulan akti, protes, dan otsek yang dihubungkan o
konsep uen yaga neskangkan kerka maleriadanga, selam nu, Jesain teori APOS juga didukung tugas-tugas mandiri terkat menumbul kan kemandirian belajamya.	Proses merupakan aksi yang diremungkan. Sebuah proses dapat diperoteh dengan melakukan aksi secara berukang kali. Tarlagan ini ditandai ketika seorang dapat berliki untuk melakukan sebuah proses tanga beran-beran melakukannya	beberapa princip secara umum selurgga memberduk keran kerja yang saling terkait ili dalam planan seseorang. Un memberahasi tasi sisaa agar melakukan skena maka modul memuati:
Berkut kerangka kerja teori APOS pada modul ini yang akan menuntun siswa untuk melakukan "aksi", "proses", "objek", lingga sampai pada "skema".	dan dapat berpikir tentang bagamana membalik marapun menjusian suatu proses. Unbuk memfasilitasi sisaa agar	 Tuget yang menghubungkan situati umum yang melilat beberupa konsep yang dipelajari.
	melalvakan proses maha modul ini memuat.	2. Soai pendalaman terkait materi yang diajarkan.
	Pertanywan-pertanywan yang berpola seperti pada tahap aksi. Soal serupa terkait materi yang telah dibahas.	 Soal yang dibuat agar sisau mempu membedalan m korsep terkuit materi dan konsep yang lidak terkait materi
	The second s	

Figure 5. Modul Introduction


3. Instructions for use

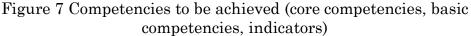
The module is equipped with instructions for use for teachers and students.



Figure 6. Instructions for use

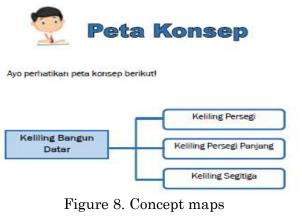
4. Competencies to be achieved (core competencies, basic competencies, indicators)





5. Module content

The module contains 3 lessons, each of which is based on the APOS theoretical framework (action, process, object, schema). Each lesson contains material in addition to being equipped with concept maps, materials, practice questions, formative tests, assessment guidelines, and formative test answer keys. The following is a display of the module contents in one of the learning activities:



Aksi		Ditanya : Panjang renda yang dibutukkan? Jawab :	
N	Aari Ingat Kembali	ingst kembeli Letting Persegi (L)=4+2	
Sebelum membahas materi keliling persegi, co materi tentang segi banyak dengan mengerjak bawah mi		ingat sifat perseg, yaitu semua sisi sama panjang Jika Siska ingin memasang renda di sekeliling taplak berbertuk perseg.	
Leanon III. A Apakah persegi merupakan bangun segi banyak benutunn? Jelaskani 2. Gambarkan contoh bangun segi banyak persegil Tentukan sudut dan sisimpi Dengan mengerjakan dua solal distas, kamu akan terbantu menghatat materi yang sudah pernah disetaian.		Bentuk taplak meja kita misalkan gambar persegi berikut. Keliling (K), sisi (s)	
		Maka keliing persegi K = 4 + s = 4 + 1,5 = 6	
		Jadi, panjang renda yang dibutuhkan Siska adalah 6 meter	
eperti yang sudah disebutkan pada bagian dej mbung merupakan salah satu contoh dari ba agaimana cara mengetahui keliling dari embung	ngun persegi. Nalu, g berbentuk persegi	Jawabilah beberapa pertanyaan terkarit dengan materi dan contoh soal benikut agar pemahamanmu semakin bertambuh. Selesaikan setiap pertanyaan dengan langkah seperti pada atternatif penyelesaian.	
ersebut? Untuk mengetahuinya, ayo kita pelaja iencari keliling persegi dan mengingat bangan iempunyai kaitan erat dengan bangun persegi.		Proses	
and a far that the far the gritter set.		Kerjakan soal-soal berikut dengan telitik	
		Berdusarkan unaian materi dan cortoh sodi yang sudah kalian pahami sekarang gambarkan sebuah persegi dengan panjang sisi 7 om, kemudiar turjukkan cara mencari ketilingtrat Selanjutnya perhaskan gamba beritodi	
La construction of the second		Sebuah kain berbentuk persegi seperti gambar diatas. Tentukan keliling kain tersebut	

Figure 9. Action & Procces Stage

Action is an individual's effort to mentally focus on understanding a concrete mathematical concept. While the process is a stage of action that occurs entirely in the mind. At this stage the individual is able to understand abstract mathematical concepts (Herlina, 2013; Wijayanti et al., 2018). To facilitate students in understanding mathematical concepts well, the module at the action stage is presented with material along with concrete examples in everyday life. as an example of circumferential material. Students can understand what circumference is if given an illustration of the circumference of a flat shape and the elements that must be known. After students understand the concept of circumference with pictures or concrete manipulations. Furthermore, in the process stage students have reflected on the actions that have been carried out and occur internally without the help of concrete objects. And then schema is an arrangement of stages of action, process, and object so as to form a series of interrelated in the minds of individuals.




Figure 10. Object & Schema Stage

Students are said to have carried out the object stage of a mathematical concept, if they have (1) been able to treat the concept as a cognitive object which includes the

ability to take action on the object, and provide an explanation of its properties, (2) able to parse it again. an object becomes the process as it came from when the properties of the object in question are used (Herlina, 2013; Mulyono, 2011; Wijayanti et al., 2018). The object stages in the module are presented, where students are not only required to solve problems about circumference but also give reasons related to their answers. The indicator of students having schema is if they have the ability to construct examples of a mathematical concept in accordance with the properties of the concept (Herlina, 2013). In the module, a problem is given that requires students to collaborate on actions, processes, objects and previously constructed schemas.

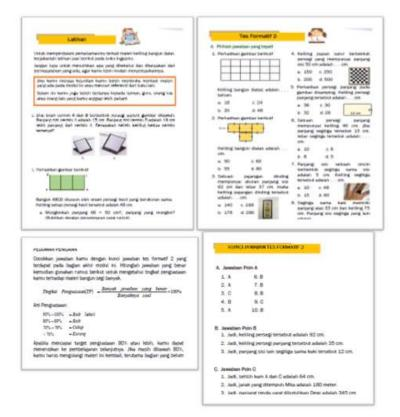


Figure 11. Evaluations

After validation by material and media experts, then and it was declared feasible to be applied in learning, the two-dimentional geometry module based on the APOS theory was tested on 4^{th} grade MIN Semarang with 28 students. The field trial phase was carried out to determine the feasibility of the module. The module is used in learning for 4 meetings for learning and 1 meeting for tests.

Based on the test results, the average student learning outcomes are 79.8 with the percentage of scores above the minimum completeness criteria is 78.6%. It shows that the module is feasible for use in learning

CONCLUSION AND IMPLICATION

The results of the validation of two-dimentional geometry module based on the APOS theory on 4^{th} grade by material and media experts obtained a score of 4.7 and 4.4 with a very good category. Based on the test results of testing the application of module products in learning, the average student learning outcomes of class is 79.8 with the percentage

value above the minimum completeness criteria is 78.6%. Based on the results of the validation and test, it shows that the module is valid and feasible for use in learning. The produced module could facilitate learners to understand the materials and enrich their learning experience. Teachers could use this module as a reference for their teaching when they needed it. For further research, it is recommended to develop teaching materials based on APOS theory on other mathematical materials with ethnomathematical nuances.

REFERENCES

- Daryanto. (2013). *Menyusun Modul: Bahan Ajar Untuk Persiapan Guru Dalam Mengajar*. Yogyakarta: Gava Media.
- Departemen Pendidikan Nasional. (2008). *Panduan Pengembangan Bahan ajar*. Jakarta: Direktorat Jenderal Manajemen Pendidikan Dasar dan Menengah.
- Dubinsky, E., & Mcdonald, M. A. (2001). APOS: A Constructivist Theory of Learning in Undergraduate Mathematics Education Research. 1–22.
- Gradini, E., Mulyani, S. R., & Asnawi, A. (2021). Development of Social Arithmetic Teaching Materials with Islamic Characters on 7th Grader Students. *Eduma: Mathematics Education Learning and Teaching*, 10(1), 27. https://doi.org/10.24235/eduma.v10i1.8062
- Herlina, E. (2013). Meningkatkan Disposisi Berpikir Kreatif Matematis Melalui Pendekatan Apos. Infinity Journal, 2(2), 169. https://doi.org/10.22460/infinity.v2i2.33
- Inglis, M. (2015). Review of APOS theory: A framework for research and curriculum development in mathematics education, Arnon et al. (2014). International Journal of Research in Undergraduate Mathematics Education, 1, 413–417. Retrieved from http://link.springer.com/10.1007/s40753-015-0015-9
- Junaedi, I., & Asikin, M. (2012). Pengembangan Pembelajaran Matematika Humanistik Untuk Meningkatkan Kemahiran Matematis. Unnes Journal of Mathematics Education Research, 1(2), 114–120. Retrieved from https://journal.unnes.ac.id/sju/index.php/ujmer/article/view/647
- Lestari, D., Darmawijoyo, & Aisyah, N. (2018). Pengembangan LKS Berbasis Teori APOS Pada Materi Bangun Ruang Sisi Datar di SMP dengan Konteks Rumah Adat Musi Banyuasin. *Kreano: Jurnal Matematika Kreatif-Inovatif*, 9(1), 1–9. https://doi.org/10.15294/kreano.v9i1.12259
- Marsitin, R. (2017). Modul Pembelajaran Limit dengan Teori Apos. Seminar Nasional Hasil Penelitian Universitas Kanjuruhan Malang, 5(1), 444–450. Retireved from https://semnas.unikama.ac.id/lppm/prosiding/2017/4.PENDIDIKAN/24.%20Retno% 20Marsitin_Penelitian_Pendidikan.pdf
- Maryam, M., Masykur, R., & Andriani, S. (2019). Pengembangan e-modul matematika berbasis Open Ended pada materi sistem persamaan linear dua variabel kelas VIII. *AKSIOMA: Jurnal Matematika Dan Pendidikan Matematika*, 10(1), 1–12. https://doi.org/10.26877/aks.v10i1.3059
- Mulyono, M. (2011). Teori Apos Dan Implementasinya Dalam Pembelajaran. Journal of Mathematics and Mathematics Education, 1(1). https://doi.org/10.20961/jmme.v1i1.9924

- Ningsih, Y. L. (2017). Kemampuan Pemahaman Konsep Matematika Mahasiswa Melalui Penerapan Lembar Aktivitas Mahasiswa (LAM) Berbasis Teori APOS Pada Materi Turunan. *Edumatica*, 6(1), 1–8. Retrieved form https://onlinejournal.unja.ac.id/edumatica/article/view/2994
- Oktari, T, Hartono, Y & Santoso, B. (2017). Pengembangan LKS Berbasis APOS Berbantuan Microsoft Excel Pada Pokok Bahasan Program Linier Di SMK. Jurnal Pendidikan Matematika RAFA, 2(2), 229–248. Retrieved from http://jurnal.radenfatah.ac.id/index.php/jpmrafa/article/view/1250
- Prasetyo, K. B. (2020). The APOS Content Basic Algebra Module to Improve the Learning Autonomy of Achieving Mathematics Connection Skills. Unnes Journal of Mathematics Education Research, 10(2), 136–143. Retrieved from https://journal.unnes.ac.id/sju/index.php/ujmer/article/view/45485
- Prastowo. (2011). Panduan Kreatif Membuat Bahan Ajar Inovatif. Yogyakarta: Diva Press.
- Sukestiyarno, & Rahmawati, Y. (2019). Geometri Ruang Berdasarkan Teori APOS Bermuatan Karakter Kemandirian dan Komunikasi Matematis. Yogyakarta: CV Andi Offset.
- Thiagarajan. Semmel & Semmel. (1974). Instruction Development for Training Teachers of Exceptional Childreen A Sourcebook. Indiana: Indiana University Bloomington.
- Tjiptiany, E. N., As'ari, A. R., & Muksar, M. (2016). Pengembangan Modul Pembelajaran Matematika Dengan Pendekatan Inkuiri Untuk Membantu Siswa Sma Kelas X Dalam Memahami Materi Peluang. Jurnal Pendidikan: Teori, Penelitian, Dan Pengembangan, 1(10), 1938–1942. Retrieved from http://journal.um.ac.id/index.php/jptpp/article/view/6973

Widoyoko, E. P. (2010). Evaluasi Program Pembelajaran. Yogyakarta: Pustaka Pelajar.

Wijayanti, K., Waluya, S. B., Kartono, & Isnarto. (2018). Kemampuan Mengkonstruksi Bukti pada Materi Grup dalam Pembelajaran Berbasis APOS. Prisma, Prosiding Seminar Nasional Matematika, 1, 551–558. Retrieved from https://journal.unnes.ac.id/sju/index.php/prisma/article/view/20142